



## Sorell Council 2000 election report

### Table of contents

- Local Government Elections in Tasmania
- Report on the 2000 Sorell Council Election
- List of Councillors following the 2000 elections
- Councillor results
- Mayor & Deputy Mayor results
- Recount results

### **Local Government Elections in Tasmania**

Every second (even) year elections are held in all 29 councils for the positions of mayor and deputy mayor and half the councillor positions. Where required, by-elections are held concurrently for vacancies that have occurred since the last elections.

The Tasmanian Electoral Office (TEO) supervises the conduct of elections in accordance with the *Local Government Act* 1993. Elections by postal ballot have been held in 1994, 1996, 1999 (deferred from 1998) and 2000, with the next elections due in October 2002.

Following recent changes to the Act, mayors and deputy mayors were elected directly by the electors in each municipal area for the first time in 2000.

Candidate information booklets and complete election results for the state are available from the TEO and are posted on the TEO website www.electoral.tas.gov.au.

### 2000 Election timetable

Notice of election published Saturday 16 September

Electoral rolls closed 6 pm Thursday 21 September

Nomination period 25 September— 12 noon on 4 October

Nominations closed 12 noon Wednesday 4 October

Nominations announced &

draw for ballot paper positions 12 noon Thursday 5 October

Ballot material delivered to electors 17–20 October Polling period 17–31 October

Close of poll 10 am Tuesday 31 October

### Casual vacancies

Casual vacancies are filled by recount where possible, unless the vacancy occurs within 6 months of a forthcoming election. Only unelected candidates from the relevant election may contest a recount. A candidate elected at a recount serves until the next council election. If a recount is not possible, a by-election is held—with the candidate elected to serve for the remainder of the term of office of the original councillor.

### Elector polls

A council may hold an elector poll on any issue it determines. It may also be required to hold an elector poll following petitions from electors in accordance with Part 6 of the Act. A council is not bound by the result of an elector poll.

### Electoral system

Voting in Tasmanian local government elections is not compulsory.

Elections for councillor positions are conducted using a system modelled on the Hare-Clark method of proportional representation used in Tasmanian House of Assembly elections.

Mayoral and deputy mayoral elections use a preferential system similar to that used for Tasmanian Legislative Council and Federal House of Representatives elections.

David Farrell CHIEF ELECTORAL OFFICER 21 May 2001

### **Report on the 2000 Sorell Council Election**

Elections were held for the positions of Mayor and Deputy Mayor for 2 year terms, 4 Councillors for 4 year terms and one by-election for a Councillor for a 2 year term.

7651 Sorell electors were enrolled for the 2000 elections, comprising 7351 (96.07%) from the State House of Assembly roll and 300 (3.92%) from the General Manager's roll.

59.33% of Sorell electors returned their ballot papers in comparison with 57.78% statewide.

### Recount

One recount was held between the 1999 and 2000 elections. Councillor William Alfred Deeks resigned from the Sorell Council on 19 April 2000. Five unelected candidates from the 1999 Sorell election consented to contest the recount. The recount took place at noon Monday 8 May 2000. Full details are provided on the back page.

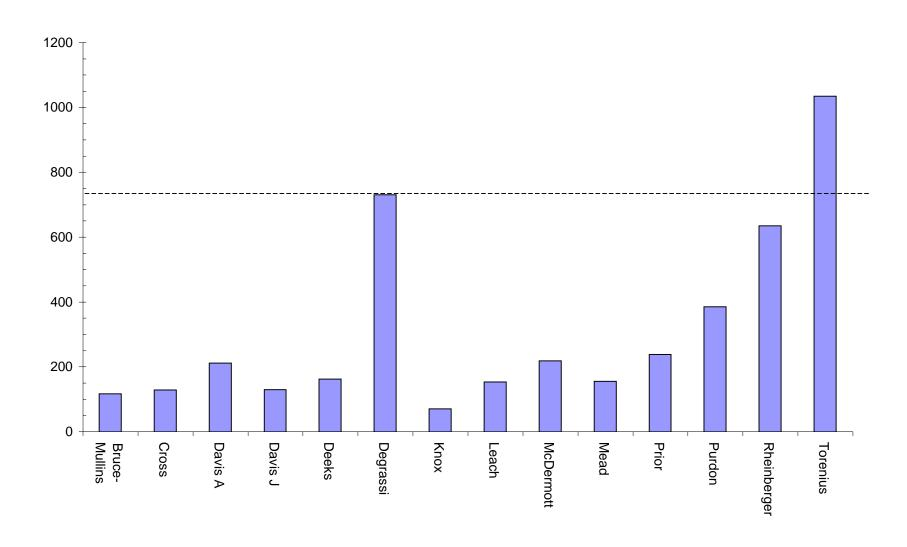
### Candidates at the 2000 elections

	Mayor			Councillors					
	DEAN, Bryan	Midway Point		BRUCE-MULLINS, Tony	Midway Point				
	DEGRASSI, Kerry*	Dodges Ferry		CROSS, Mike	Park Beach				
*	TORENIUS, Carmel	Lewisham		DAVIS, Anthony	Sorell				
				DAVIS, John	Marion Bay				
				DEEKS, William	Sorell				
	Daniel Marian		*	DEGRASSI, Kerry*	Dodges Ferry				
	Deputy Mayor			KNOX, Elizabeth	Copping				
$\star$	EVANS, Graeme	Sorell		LEACH, Rob*	Carlton				
	GILL, Graeme	Sorell	*	McDERMOTT, Tony	Sorell				
	PURDON, Mike	Sorell		MEAD, Stan (Junior)	Dodges Ferry				
	WARD, Keith	Dunalley		PRIOR, Sharon	Dodges Ferry				
			*	PURDON, Mike*	Sorell				
	★ denotes elected cand	lidate	*	RHEINBERGER, Jack	Sorell				
	* denotes seeking re-e	lection	*	TORENIUS, Carmel*	Lewisham				

### Sorell Councillors following the 2000 elections

Mayor	9 Councill	lors
term ends 2002	term ends 2004	term ends 2002
TORENIUS Carmel	TORENIUS Carmel	WARD Keith
<b>5</b>	DEGRASSI Kerry	DEAN Bryan
Deputy Mayor	RHEINBERGER Jack	GILL Graeme
term ends 2002	PURDON Mike	<b>EVANS</b> Graeme
EVANS Graeme		McDERMOTT Tony

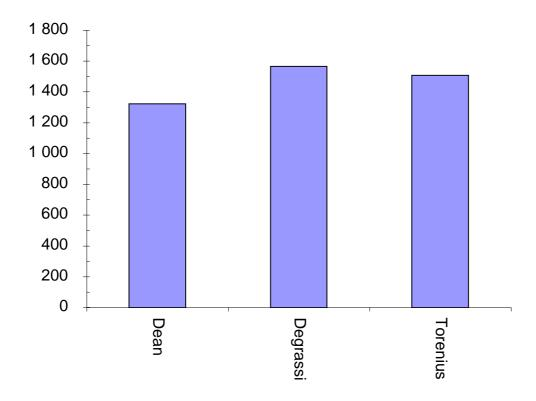
## 2000 Councillor first preferences



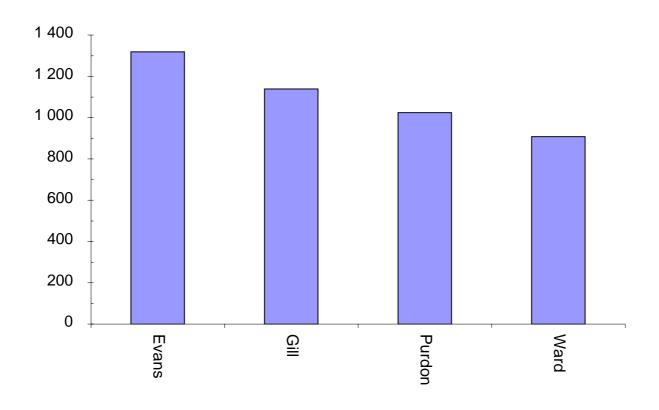
# Councillor distribution of preferences

Ballot paper adjustment: 3 Formal votes: 4364  Total ballot papers: 4448 Informality rate: 1.88%	Quota = 728	Loss Total Remarks Fraction Votes	Torenius elected 1, 4 364.00 Degrassi elected 2	0.06 Torenius's surplus distributed	0.06 4 364.00 Rheinberger elected 3	0.06 Degrassi's surplus distributed	0.12 4 364.00	0.05 Rheinberger's surplus distributed	0.17 4 364.00	0.14 Knox excluded	0.31 4 364.00	0.09 Bruce-Mullins excluded	0.40 4 364.00	0.08 Davis, J Excluded	0.48 4 364.00	0.04 Cross excluded	0.52 4 364.00	0.05 Deeks excluded	0.57 4 364.00	- 0.01 Leach excluded	0.56 4 364.00	0.02 Mead excluded	0.54 4 364.00	0.00 Davis A Part excluded	0.54 4 364.00 Purdon elected 4	.0.05 Davis A Fully excluded	0.49 4 364.00	0.01 Purdon's surplus distributed
Declarations rejected: 88 Declarations admitted: 4 451 Rejection rate: 1.93%	I	Exhausted (Ge	0	0	0		C		C					2.00	2.00	0:30	2.30	4.00	06.30	9.48	15.78	17.34	33.12	41.00	74.12	10.75	84.87	27.46
		Torenius	635.00 1 034.00	94.99 - 306.00	.99 728.00		.99 728.00	- 1.99	.00 728.00		.00 728.00		.00 728.00		.00 728.00		728.00 728.00		.00 728.00		.00 728.00		.00 728.00		.00 728.00		.00 728.00	
Electors enrolled : 7 651 Dedarations returned : 4 539 Response 59.32%		Rheinberger Purdon	385.00 635	29.88 94	414.88 729.99	0.51	415.39 729.99	0.10	415.49 728.00	9.30	424.79 728.00	15.77	440.56 728.00	25.20	465.76 728.00	22.10	487.86 728	55.88	543.74 728.00	54.82	598.56 728.00	99.94	698.50 728.00	137.00	835.50 728.00		835.50 728.00	- 107.50
Electors enrolled: 7 651 Declarations returned: 4 Response 59.32%		Prior	238.00	14.79	252.79	0.24	253.03	0.05	253.08	26.09	279.17	6:29	285.76	4.60	290.36	83.62	373.98	24.89	398.87	46.62	445.49	38.84	484.33	29.00	543.33	11.72	20.555	21.97
		Mead	155.00	21.60	176.60	0.17	176.77	0.22	176.99	2.89	179.88	12.19	192.07	24.87	216.94	15.99	232.93	34.81	267.74	51.89	319.63	- 319.63	0.00					
		McDermott	0 218.00	0 36.40	0 254.40	8 0.18	8 254.58	2 0.61	0 255.19	0 8.47	0 263.66	9 23.96	9 287.62	9 30.23	8 317.85	16.78	.7 334.63	9 30.48	6 365.11	6 59.01	0 424.12	94.75	518.87	156.00	674.87	29.22	704.09	58.06
	CANDIDATES	Leach	70.00 153.00	83 21.30	83 174.30	0.15 0.18	98 174.48	0.04 0.22	02 174.70	02 4.90	0.00 179.60	11.19	190.79	16.59	207.38	14.09	221.47	37.49	258.96	- 258.96	0.00							
	CA	Knox Degrassi	730.00 70.	11.83	730.00 81.83	- 2.00 0.	728.00 81.98	0.	728.00 82.02	- 82.02	728.00 0.		728.00		728.00		728.00		728.00		728.00		728.00		728.00		728.00	
		Deeks	162.00 7:	8.58	170.58 7:	0.12	170.70	0.04	170.74 7:	3.29	174.03 7:	11.29	185.32 7.	12.88	198.20 7.	15.30	213.50 7.	- 213.50	0.00		7.		7.		7.		7.	
		Davis J	129.00	18.34	147.34	0.08	147.42	0.24	147.66	3.18	150.84	13.08	163.92	- 163.92	0.00			'										
		Davis A	211.00	22.19	233.19	0.13	233.32	0.29	233.61	1.59	235.20	30.15	265.35	32.28	297.63	15.18	312.81	25.90	338.71	37.15	375.86	68.78	444.64	- 393.00	51.64	- 51.64	0.00	
or 2000		Cross	128.00	11.54	139.54	0.13	139.67	0.06	139.73	16.88	156.61	11.60	168.21	15.19	183.40	- 183.40	0.00											
/31 Octobe lyde		Bruce- Mullins	116.00	14.50	130.50	0.05	130.55	0.07	130.62	5.29	135.91	- 135.91	0.00															
<b>Sorell Council</b> Polling closed at 10 am Tuesday 31 October 2000 Number to be elected : 5 Returning Officer : Mr Graham Hyde			Total	Votes transferred	Progress totals	Votes transferred	Progress totals	Votes transferred	Progress totals	Votes transferred	Progress totals	Votes transferred	Progress totals	Votes transferred	Progress totals	Votes transferred	Progress totals	Votes transferred	Progress totals	Votes transferred	Progress totals	Votes transferred	Progress totals	Votes transferred	Progress totals	Votes transferred	Progress totals	Votes transferred
Sorell Council Polling closed at 10 am Tue Number to be elected : 5 Returning Officer : Mr Grah			Count 1	Count 2		Count 3		Count 4		Counts 5 to 8		Counts 9 to 12		Counts 13 to 16		Counts 17 to 20		Counts 21 to 24		Counts 25 to 28		Counts 29 to 32		Count 33		Counts 34 to 36		Count 37

### Sorell Council – 2000 Mayor first preferences



### Sorell Council – 2000 Deputy Mayor first preferences



### **Sorell Council**

Polling closed at 10 am Tuesday 31 October 2000

Returning Officer: Mr Graham Hyde

Electors enrolled: 7 651

Declarations returned: 4 539

Response 59.32%

Mayor

Ballot paper adjustment: 2

Total ballot papers: 4 449

Formal votes: 4 394

Informal ballot papers: 55

Informality Rate: 1.23%

CAr	וטו	DA	ı	ES

			Degrassi	Torenius	Exhausted Votes	Total Votes	Remarks
Count 1	Total	1 322	1 565	1 507		4 394	
Count 2	Votes transferred	-1 322	483	600	239		Dean excluded
	Progress totals	0	2 048	2 107	239	4 394	Torenius Elected

### **Deputy Mayor**

Ballot paper adjustment: 4

Total ballot papers: 4 447

Formal votes: 4 387

Informal ballot papers: 60

Informality Rate: 1.34%

(	CANDIDATES

		Evans	G≅	Purdon	Ward	Exhausted Votes	Total Votes	Remarks
Count 1	Total	1 318	1 138	1 024	907		4 387	
Count 2	Votes transferred	241	275	260	- 907	131		Ward excluded
	Progress totals	1 559	1 413	1 284	0	131	4 387	
Count 3	Votes transferred	560	491	-1 284		233		Purdon excluded
	Progress totals	2 119	1 904	0		364	4 387	Evans Elected

### Recount due to the resignation of Councillor William Deeks

Recount conducted at noon Monday 8 May 2000

Distribution of preferences (multiplied by 100)

CA	N	D	וחו	ΔТ	FS
ᇄ	I۷	ப	וטו	¬ ı	ᆫ

		KING Allan	LEACH Rob	MEAD Stan	PRIOR Sharon	WHITE Scott	Exhausted Votes	Lost by fraction	Total Votes	Absolute majority	Remarks
Counts 1 to 5	Deeks Distribution	15 107	17 139	17 701	6 459	8 823	500	5	65 734	32 615	
Counts 6 to 7	Votes transferred	1 326	1 254	1 871	-6 459	1 499	506	3			Prior excluded
	Progressive total	16 433	18 393	19 572	0	10 322	1 006	8	65 734	32 361	
Counts 8 to 12	Votes transferred	2 608	4 185	2 318		-10 322	1 208	3			White excluded
	Progressive total	19 041	22 578	21 890		0	2 214	11	65 734	31 755	
Count 13	Votes transferred	-17 900	9 500	6 200			2 200	0			King part excluded
	Progressive total	1 141	32 078	28 090			4 414	11	65 734	30 655	Leach Elected